







BIFACIAL PERC MONOCRYSTALLINE 144PMB10

Half Cut



High Conversion Efficiency

High panel efficiency to guarantee high power output



Self-Cleaning And Anti-Reflection Glass

Coating glass for self-cleaning reduces surface dust



Outstanding Low Irradiation Glass

Outstanding panel performance even in weak light conditions



Excellent Durability


Wind load up to 2400 Pa, Snow load up to 5400 Pa

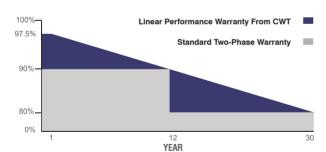


0~+5W Positive Power Tolerance



Easy Installation







30 Years Performance Warranty



12 Years Product Warranty

CWT560-144PMB10 560 Wp

CWT555-144PMB10 555 Wp

CWT550-144PMB10 550 Wp

CWT545-144PMB10 545 Wp

CWT540-144PMB10 540 Wp

CWT535-144PMB10 535 Wp

CWT530-144PMB10 530 Wp











ELECTRICAL CHARACTERISTICS

Model Type	CWT530 144PMB10	CWT535 144PMB10	CWT540 144PMB10	CWT545 144PMB10	CWT550 144PMB10	CWT555 144PMB10	CWT560 144PMB10
Peak Power (Pmax)	530Wp	535Wp	540Wp	545Wp	550Wp	555Wp	560Wp
Module Efficiency (%)	20.52	20.71	20.90	21.10	21.29	21.48	21.67
Maximum Power Voltage (Vmp)	41.02	41.11	41.21	41.30	41.41	41.41	41.43
Maximum Power Current (Imp)	12.93	13.03	13.11	13.21	13.29	13.41	13.52
Open Circuit Voltage (Voc)	49.43	49.51	49.68	49.76	49.82	49.88	49.91
Short Circuit Current (Isc)	13.70	13.82	13.94	13.99	14.06	14.12	14.12
Power Tolerance		0~+5W					
Maximum System Voltage		1500V DC					
Operating Temperature		-40 ~ +85°C					
Protection Class		Class II					
Maximum Series Fuse Rating		25A					

MECHANICAL SPECIFICATIONS

Cell Dimensions(mm/inch)

Panel Dimensions(mm/inch)

Max. Wind/Snow Load(Pa)/(lb/ft2)

Junction Box Cable Length(mm/inch)

Cells per Module(pcs)

Weight(kg/lbs)

Junction Box

Frame Color

Rear Side Material

	*	*	K
*	7	t d	r
	*	*	d

182x91 / 7.16x3.58

144 (6x24)

28 / 61.73

2278x1134x35 / 89.69x44.65x1.38

(2400 / 5400) / (50 / 212)

IP68

350-1600 / 13.78-63.00

Silver / Black

Transparent Backsheet

REARSIDE POWER GAIN

(550W Front Power Referenced)

Rear Side Power Gain	10%	20%	30%
Peak Power (Pmax)	605.0	660.0	715.0

**** TEMPERATURE CHARACTERISTICS


Temp. Coeff. of (Isc)	0.040%/°C
Temp. Coeff. of (V₀c)	-0.270%/°C
Temp. Coeff. of (Pmax)	-0.350%/°C

PACKING CONFIGURATION

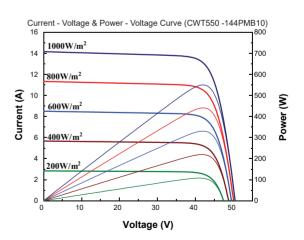
Container	40' HQ
Pieces per Pallet	30
Pieces Per Container	600
Pallet Per Container	20

PHYSICAL CHARACTERISTICS





ELECTRICAL CHARACTERISTICS



^{*} The specifications are obtained under the standard test conditions: 1000W/m2 solar irradiance, 1.5 Air Mass and cell temperature of 25°C. Measurement uncertainty for all panels is 3%. The actual transactions will be subject to the contracts. These parameters are for reference only and it is not a part of the contracts. The technical specifications in this document may vary. For more information, refer to the "Installation Manual".

* For roof, facades and installations on similar surfaces, solar panels should be mounted over a fire-resistant covering suitable for this application, with adequate ventilation between the back of

^{*} For roof, facades and installations on similar surfaces, solar panels should be mounted over a fire-resistant covering suitable for this application, with adequate ventilation between the back of the solar panels and the mounting surface. Improper installations are hazardous and may spark a fire. Solar panels must not be mounted on structures and roofs which are made of not fire-resistant materials such as plastic layer, transparent plastic, PVC or similar materials without any fire-protection layer. Usage and installation not in accordance with the guidelines as outlined in the installation manual will terminate the warranty. Please refer to the installation manual and the warranty documents for further details.

